

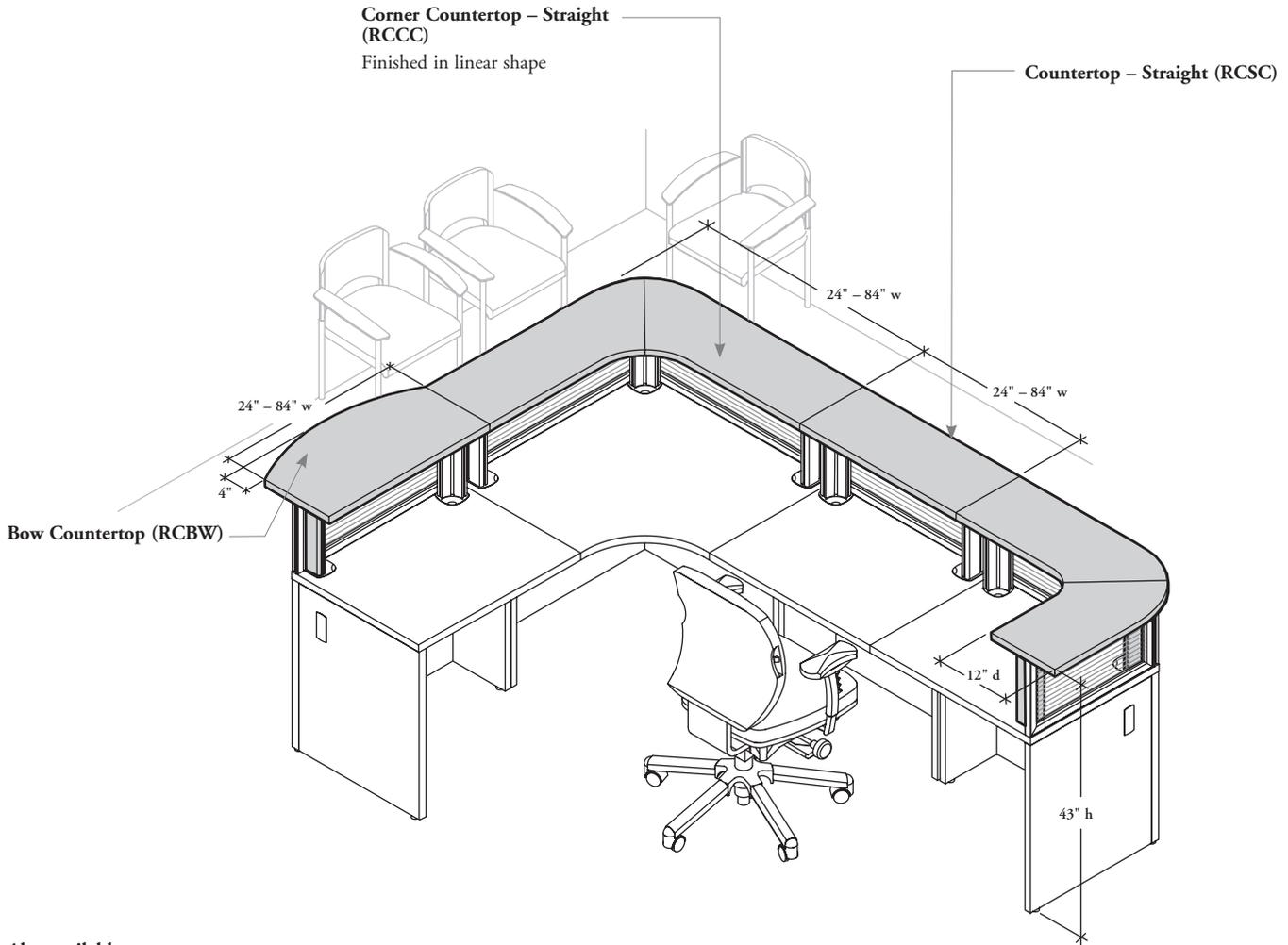
countertops

COUNTERTOP BASICS 136

countertop basics

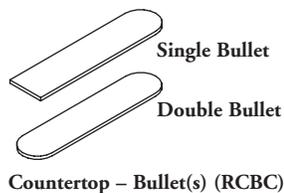
Expansion Desking offers a wide variety of countertop surfaces. They can be used to create reception stations.

- ❗ Countertops can be installed on all desk types preferably on a straight edge
- All countertop dimensions listed are actual dimensions
- Products in this section are not compatible with Spine Desks



136

Also available:



Finishes

- Available in Foundation Laminate colors or Flintwood Stains (No Cathedral)
- Edge trims available in Straight Trim (6) or Flintwood Flat Trim (9)
 - Flintwood Flat Trim is only available on Flintwood worksurfaces. Edge trims will be finished to match the Flintwood worksurface
 - Straight Trim is not available on Flintwood worksurfaces

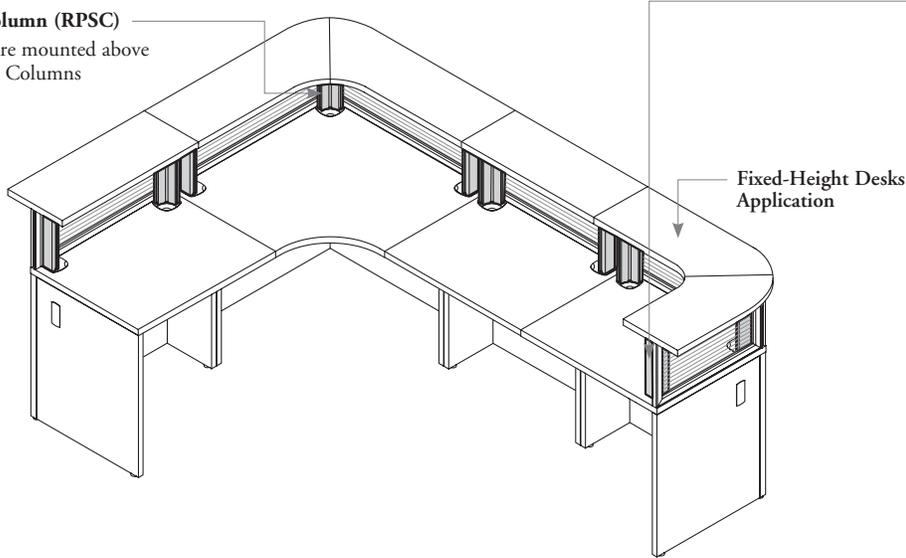
countertop basics (continued)

Countertop Supports

Two support styles are available for countertop installations:

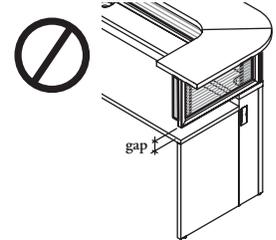
Structural Column (RPSC)

Countertops are mounted above 13" Structural Columns

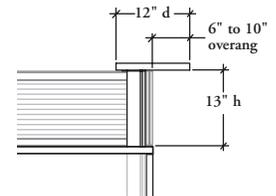


Countertop Support (RCCS)

- Allows installation of a corner countertop along the depth of a desk, but **cannot** be applicable with Height-Adjustable Desks



- Approximate total height is 43"



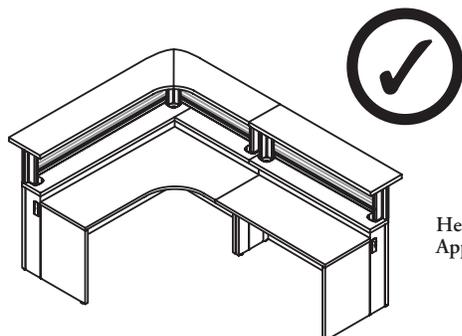
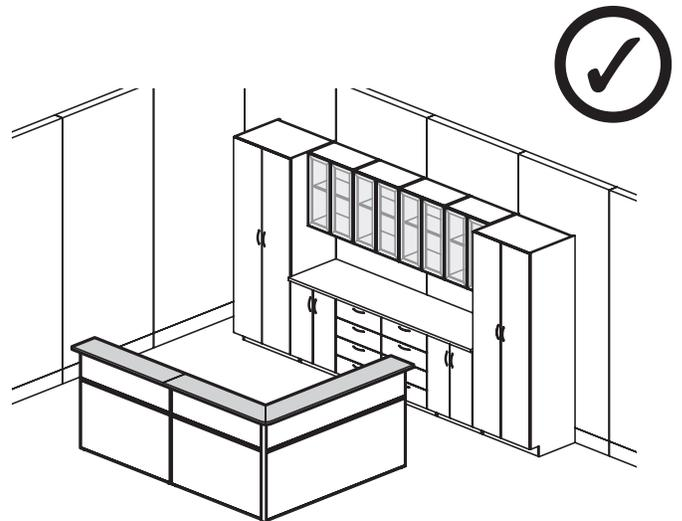
- Available in Foundation or Mica colors

Countertop Applications

- Can be connected to one another
- Can be installed on Fixed-Height Desks, except in this application



Modular Cabinets Application



Height-Adjustable Desks Application

mounted storage &
accessories